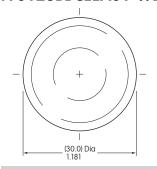
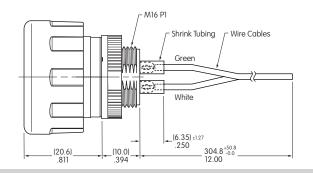
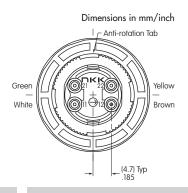
## Series FF01

### FF0126BBCEEA01-WL



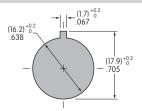




### **DOUBLE POLE SOLDER LUG**

Base Switch	Pole & Throw	Plunger Position		Connected Terminals		Throw & Switch Schematics	
		Normal	Down	Normal	Down	Note: Terminal numbers are on the switch.	
FF0126BBCEEA01	DPST	ON	OFF	11-12 21-22	OPEN	DPST NC  11 12 21 22	

### **PANEL CUTOUT**



Recommended Panel Thickness: .031" ~ .177" (0.8mm ~ 4.5mm)

Wiring						
Number of Wires	Terminal 11	Terminal 12	Terminal 21	Terminal 22		
4	White	Brown	Green	Yellow		

Wire Specifications					
UL1007/UL1569 PVC	Temperature: +80°C and +105°C				
Voltage: 300V	(+176°F and +221°F)				
22 AWG Stranded	Stripped Wire Ends .142" (3.6mm)				

# Base Switch Specifications

### **Electrical Capacity**

Resistive Load: 0.5A @ 24V DC

**Other Ratings** 

Rated Insulation Voltage: 36V DC Impulse Withstand Voltage: 2.5kV

> **Contact Resistance:** 50 milliohms maximum

**Insulation Resistance:** 100 megohms minimum @ 500V DC Mechanical Life: 100,000 operations minimum Electrical Life: 100,000 operations minimum

Push to lock 10.8N: Pull to reset 8.5N: Operating Force:

Turn to reset 0.13Nem

Minimum Direct Operating Force: 15N

**Short Circuit Protection:** gG10A

**Conditional Short Circuit Current:** 1000A Minimum Positive Opening Travel: .118" (3.0mm)

Total Travel: .177" (4.5mm) **Operation Frequency:** 10 times per minute

Overvoltage Category:

Materials & Finishes

Actuator: Glass fiber reinforced polyester (PBT) Glass fiber reinforced polyamide Housing: Silver alloy copper with gold plating **Movable Contacts: Stationary Contacts:** Silver alloy copper with gold plating

> Terminals: Brass with tin plating

### **Environmental Data**

Operating Temperature Range:  $-25^{\circ}\text{C} \sim +60^{\circ}\text{C} (-13^{\circ}\text{F} \sim +140^{\circ}\text{F})$ -45°C ~ +80°C (-49°F ~ +176°F) **Storage Temperature Range:** 

**Humidity:** 90 ~ 95% humidity for 240 hours

@ +40°C (+104°F)

10 ~ 500Hz, amplitude 0.35mm. Vibration:

Acceleration 50m/s<sup>2</sup> Durability: 1,000m/s<sup>2</sup>; Malfunction: 150m/s<sup>2</sup>

**Pollution Degree:** 

Shock:

Meets IP65 of IEC 60529 Sealing:

Standards at front panel

### Installation

**Mounting Torque:** 

**Soldering Time & Temperature:** 

**RoHS Compliant:** 

785mN•m

Manual Soldering: 390°C max for 4 seconds max, 2 cycles

#### **Standards & Certifications**



UL, C-UL (UL508)



EN 60947-5-1, EN 60947-5-5



Optional Accessories Available: Protective Guard, Nameplates With or Without Legends, and Socket Wrench. Contact NKK Switches Sales Dept.

