
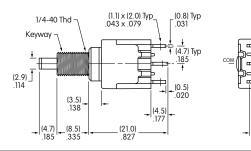
MB2065VA001

Bushing Mount • Single Pole • Solder Lug





PANEL CUTOUT



Panel Thickness: .134" (3.4mm) Maximum

BASE SWITCH

Part Number

MB2065SS1W01/CUL

AT4042H Splashproof Boot



Color: Black Material: Silicone rubber Operating life: 30,000 operations

Sealing: IP65 rated

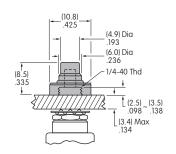
SPLASHPROOF BOOT

Dimensions in mm/inch

 Insert switch bushing from back of panel into the cutout hole and adjust height of bushing above the panel to a minimum of .098" (2.5mm) and a maximum of .138" (3.5mm).

Installation Instructions

Screw the boot onto the bushing. Tighten the hexagon nut on the back of panel to complete.



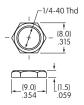
STANDARD HARDWARE

AT513H Hexagon Nut

1 included with each switch

Material:

Brass with Nickel plating

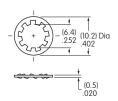


AT509 Lockwasher

1 included with each switch

Material:

Steel with Zinc/Chromate



POLES & CIRCUITS

Pole	Model	Plunger Position		Connected Terminals		Throw & Switch Schematics
		Normal Keyway	Down	Normal Keyway	Down	Note: Terminal numbers are not actually on the switch.
SP	MB2065	ON	ON	2-3	2-1	SPDT 2 (COM)

On alternate action models, after transferring circuit, the plunger returns to its original position and does not latch down.

CONTACT MATERIALS & RATINGS

Silver over Silver Power Level 6A @ 125V AC & 3A @ 250V AC



Base Switch Specifications

Electrical Capacity (Resistive Load)

Power Level (silver): 6A @ 125V AC & 3A @ 250V AC

Other Ratings

Contact Resistance: 10 milliohms maximum

Insulation Resistance: 1,000 megohms minimum @ 500V DC

Dielectric Strength: 1,000V AC minimum between contacts for 1 minute minimum;

1,500V AC minimum between contacts & case for 1 minute minimum

Mechanical Life: 100,000 operations minimum 25,000 operations minimum

Nominal Operating Force: 4.41N

Contact Timing: Slow make, slow break
Plunger Travel: Pretravel .110" (2.80mm)
Overtravel .043" (1.09mm)

Total Travel .153" (3.90mm)

Materials & Finishes

Plunger: Brass with nickel plating
Bushing: Brass with nickel plating
Frame: Stainless steel

Case: Diallyl phthalate resin (UL94V-0)

Movable Contactor: Phosphor bronze with silver plating

Movable Contacts: Silver alloy

Stationary Contacts: Silver with silver plating

Terminals: Copper or brass with silver plating

Environmental Data

Operating Temperature Range: -30°C through +85°C (-22°F through +185°F)

Humidity: 90 ~ 95% humidity for 96 hours @ 40° C (104° F)

Vibration: 10 ~ 55Hz with peak-to-peak amplitude of 1.5mm traversing the frequency range and returning

in 1 minute; 3 right angled directions for 2 hours

Shock: 50G (490m/s²) acceleration (tested in 6 right angled directions, with 5 shocks in each direction)

RoHS Compliant:

Installation

Mounting Torque: 0.7Nm (6.0 lb•in)

Soldering Time & Temperature: Manual Soldering: 390°C for 4 seconds maximum, 2 cycles

Process Seal: These devices are not process sealed. Hand clean locally using alcohol based solution.

Standards & Certifications

Flammability Standards: UL94V-0 case

UL: File No. E44145

"/CUL" at end of part number for UL recognized switch.

Models recognized at 6A @ 125V AC or 3A @ 250V AC.

