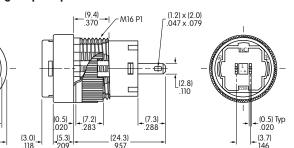
YB Indicator


YB02VA002

Part No.

Bushing Mounting • Splashproof



PANEL CUTOUT



LEGEND S	PECIFICATIONS
Legend	DOWN

Legend	DOWN	
Type Style	Helvetica Bold	
Type Size	10 Point	
Legend Color	Black	
Print Method	Laser Etch on Inside of Lens	

Legend shown is illustrative only.

Actual art may vary.

BASE INDICATOR

DOWN

(15.0) Dia

(18.0) Dia

AT3005JB Round Cap

Part Number YB02WKW01

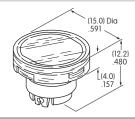
Clear Lens White Insert Materials: Polycarbonate (Lens & Insert)

Dimensions in mm/inch

Thermoplastic Elastomer (Seal/Diffuser)

ROUND CAP

Finish: Glossy



ELECTRICAL SPECIFICATIONS FOR LED

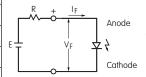
Bright LED AT628C





LED does not come with a resistor		
Color	Red	
Maximum Forward Current	I _{FM}	40mA
Typical Forward Current	I _F	26mA
Forward Voltage	V _F	1.9V
Maximum Reverse Voltage	V _{RM}	4V
Current Reduction Rate Above 25°C	ΔI_{F}	0.50mA/°C
Ambient Temperature Range		−25°C ~ +50°C

The electrical specifications shown are determined at a basic temperature of 25°C. If the source voltage exceeds the rated voltage, a ballast resistor is required. The following diagram and formula will assist in calculating the value of the ballast resistor.



 $R = \frac{L - v_F}{I_F}$

: R = Resistor Value (Ohms) E = Source Voltage (V) V_F = Forward Voltage (V) I_r = Forward Current (A)

Base Indicator Specifications

Materials & Finishes

Housing/Bezel: Glass fiber reinforced polyamide (UL94V-0)

Base: Glass fiber reinforced polyamide (UL94V-0)

Lamp Terminals: Phosphor bronze with tin plating

Environmental Data

Operating Temperature Range: -25°C through +50°C (-13°F through +122°F)

Humidity: 90 ~ 95% humidity for 96 hours @ 40°C (104°F)

Vibration: 10 ~ 55Hz with peak-to-peak amplitude of 1.5mm traversing the frequency range & returning

in 1 minute; 3 right angled directions for 2 hours

Shock: 50G (490m/s²) acceleration (tested in 6 right angled directions, with 5 shocks in each direction)

Sealing: IP65 of IEC60529 standard for panel seal models

RoHS Compliant:

Installation

Mounting Torque: 0.785Nm (6.95 lb•in) maximum

Quick Connect Force: 24.5N maximum downward force on connector Soldering Time & Temperature: Manual Soldering: 390°C for 4 seconds, 2 cycles

Standards & Certifications

Flammability Standards: UL94-0 housing & base